

RICHMOND PUBLIC LIBRARY

BOARD OF TRUSTEES

July 27, 2022

Main Library – Auditorium 101 E. Franklin Street Richmond, Virginia 23219

11:45 a.m.



Richmond Public Library

101 E. Franklin Street Richmond, VA 23219 (804) 646-4256 / fax: (804) 646-7685



Library Board of Trustees Meeting Wednesday, July 27, 2022

11:45 a.m.

AGENDA

| Call to order: | 11:45 a.m. | Mr. Yates |
|--|------------|--|
| Agenda | | Mr. Yates |
| Consent Agenda: Approval of Minutes-June 22, 2022 Regular Meeting Approval of Statistical Report Approval of Pending Deposited Gifts Report | | Mr. Yates |
| Public Comment Period: | | |
| Reports: Library Friends Library Foundation Administration Reports | | Ms. DeBoer/Mr. Dishon Ms. Revere Mr. Firestine |
| Board Committee Reports: Chair Report Finance Committee Facilities Committee Governance Committee Committees | | Mr. Yates Mr. Sawyer Ms. Woody Ms. Altman |
| Unfinished Business | | Mr. Yates |
| New BusinessSunday Public Service Hours | | Mr. Firestine |
| Adjourn | | Mr. Yates |
| Next Meeting: Date: September 28, 2022 Meeting Time: 11:45 a.m. Location: North Avenue Branch Library, 2901 North Ave | enue | |

Library Board Meeting Minutes - DRAFT June 22, 2022

- **PRESENT:** Chair William Yates, Vice Chair Christine Peterson, Emily Altman, Barbara Burton, Brent Graves, Sheron Carter-Gunter, Garrett Sawyer, Janet Woody, Gail Zwirner
- ABSENT: Attorney Laura Drewry, Clay Dishon, Cheryl Clarke, Susan Revere

STAFF: Scott Firestine, Gianna Pack, Phil Shephard, Friends of the Library Chair Ruth DeBoer,

Meeting of the Richmond Public Library (RPL) Library Board of Trustees (LBOT) was called to order by Chair William Yates at 11:45am at the Main Library located at 101 E. Franklin Street, Richmond, Virginia. The public was noticed and could attend in person or by viewing the Richmond Public Library YouTube channel <u>https://bit.ly/2VfKL9U</u>, where it was live streamed. A quorum was established.

| Agenda | Approve the June 22, 2022, Agenda as <i>Motion: Barbara Burton Second by En</i> | | |
|---|---|--------------------|--|
| | AYES: <u>7</u> NOES: <u>0</u> | ABSTAIN: 0 | Approved Unanimously. |
| | Mr. Graves and Mr. Sawyer we | ere not present du | ring the vote. |
| Consent Agenda | Approve the May 25, 2022 Regular M Reports, and Donations Report as subm <i>Motion: Christine Peterson, Second by</i> | itted: | the Current Financial Reports, Statistical Gunter |
| | AYES: <u>7</u> NOES: <u>0</u> | ABSTAIN: <u>0</u> | Approved Unanimously. |
| | Mr. Graves and Mr. Sawyer we | ere not present du | ring the vote. |
| Public Comment Period | None Present | | |
| | REPO | RTS | |
| Library | Mr. Firestine reported on the Library Fo | oundation Report | in Ms. Revere's absence: |
| Foundation | | | who donated this year. He announced the |
| <u>Scott Firestine</u> <u>Susan Revere</u> | | | nne 30). He also announced if anyone has chmond Public Library through a donation |
| | Grant Activity/Partnership Updates: | | |
| | | | abins Foundation to expand the impact of am. Notification of awards will occur in |

| | REPORTS (CONTINUED) |
|---|---|
| Library Foundation (Continued) | The Foundation applied for a grant to the R.E.B. Foundation through the Community Foundation in support of RVA Reads. Notification will occur in September. The Foundation will apply to the Commonwealth Virginia Campaign again this year. Last year the |
| <u>Scott Firestine</u> <u>Susan Revere</u> | Foundation received \$500 in donations through this opportunity. |
| | Mr. Firestine reported there was a full Foundation Board meeting that met at the North Avenue Branch Library on June 8. A budget was set up for FY23 and the Gift Policy for the Foundation is being updated. Overall the Foundation has about \$1M in assets. The meeting was finished with the tour of the storm water gardens. An appreciation luncheon for volunteers working at each site of the storm water gardens is in the process. Stay tuned for more details. |
| Friends of the Library (FOL) | Ms. DeBoer reported on the Friends of the Library Report: |
| Library (FOL) | • The Friends of the Library fiscal year is off to a good start. |
| <u>Clay Dishon</u> <u>Ruth DeBoer</u> | Had a successful bag sale along with cash donations. New Board Members are starting; still looking for a few more new members. No July meeting. |
| | • Annual Meeting and evening book sale – November 4. |
| | • Currently not taking any donations, but will announce when starting back up. |
| Administration | Highlights and Additions to Director's Report: Mr. Firestine reported on the highlights from the Director's Report and Statistical Report as follows: |
| <u>Scott Firestine</u> | Mr. Firestine reported the circulation numbers are up and at most locations surpassing 2019. Some of the other locations have challenges, but he is very optimistic they will catch up. |
| | Covid is still around. There have been a couple of locations where staff have been exposed and became positive. City Administration advised all staff to wear masks in the buildings, but it is not a mandate. Sites are still distributing masks and Covid tests when available. |
| | July's meeting location was scheduled at the Belmont Branch Library. It has a very small meeting room. Mr. Firestine recommended meeting at another location or the Main Library. The members agreed to meet at the North Avenue Branch Library if available. |
| | At the May 25 LBOT meeting, Ms. Carter-Gunter asked Mr. Firestine about how the Marketing was done for the Urban Fiction Experience. Mr. Firestine reported an ad was taken out in the Free Press, advertised on several websites, several social media platforms (Facebook, Instagram, Twitter, NextDoor, etc.), handouts and posters at each library location. |
| | Website Newsletter: The RPL@Home has not been used since the Libraries opened back up, but it will restart in the late July timeframe. Once the layout and timeline is complete, staff will also make some hard copies to have available. |
| | Mr. Firestine passed out the One Pager thank you sheet, which was requested from May 25 meeting. This document will assist LBOT members when they reach out to their respective Councilmembers to thank them for all of the support given to the Library during the Budget workshops. It also displayed the new operation hours of the Main Library and the Branches. |
| | Mr. Firestine will provide an update on the Master Plan Conceptual Design to all LBOT, Foundation, and Friend members on June 29 at 4:00P—All are welcome to attend. |

| | BOARD COMMITTEE REPORTS |
|--|--|
| Chair Report | Chair Yates followed up on his written report from the May 25 meeting when he was absent. He |
| William Yates | mentioned there was some confusion on not getting information and was not positive on the Master Plan from members of the Foundation. Chair Yates stressed that Mr. Firestine did a fine job with |
| | updating everyone. Chair Yates clarified the role of the Foundation Board is to support the Library and is a fundraising organization to support the mission that the LBOT decides on and moves forward with. He also mentioned the Foundation members can support the mission even though they do not agree with it, or they can move over for those who will support the LBOT mission. The Foundation Board is not a governing board. Vice Chair Peterson added that Mr. Firestine's focus should be on working with the City to get the money as fast as possible to get going. She also added William Yates, Ruth DeBoer, and John Ulmschneider should run interference when disagreements or disgruntle comments are made regarding the Master Plan Conceptual Design, not Mr. Firestine. Chair Yates also clarified the City is in the middle of Collection Bargaining. He wanted to make it clear that this was not within purview of the LBOT. It is a City/HR function and there is nothing for the LBOT to be involved with. On an added note, Chair Yates mentioned the LBOT focus should be on advocacy, funding for the Comment of the LBOT is a city of the LBOT to be involved with. |
| | Conceptual Design/Master Plan, programs for the schools, Early Literacy, and move away from the day-to-day operations of the Library. |
| | BOARD COMMITTEE REPORTS (CONTINUED) |
| Finance Chair <u>Scott Firestine</u> <u>Garrett Sawyer</u> | Mr. Firestine reported the fiscal year ends June 30, 2022. Requisitions stopped mid-May. Purchase Orders are being paid out by the end of the fiscal year. Operations and personnel spending are looking good. Overall RPL is at 97.4% spending the budget, where it should be. Right on target. Mr. Firestine pointed out the Personnel Budget is high due to there being two more pay cycles and pay raises and cost of benefits. |
| | He also mentioned a concern with the Book Budget. We were behind with the ordering, but caught back up and are on track. The Operation Budget is on track and heading into the new fiscal year in a positive direction. |
| | Still waiting on the Waiver response at the state level. |
| Facilities Chair <u>Janet Woody</u> Gail Zwirner | Ms. Woody reported still in the process of waiting on the Master Plan document. It was decided not to continue to call the document The Master Plan, but to start calling the document Conceptual Design for Renovation of the Main Library. |
| Scott Firestine | Ms. Woody noted there was a 2009 renovation plan where it mentioned the Main Library and the needs to renovate the building. The Conceptual Design for Renovation of the Main Library is not a new process. It came from that 2009 document. |
| Governance Chair <u>Emily Altman</u> | Ms. Altman announced Brent Graves was appointed to his first full term, to start July 1, 2022 thru June 30, 2026, after completing a partial term. |
| | Elections: Motion to reappoint William Yates as Chair of the LBOT to serve a 2 year term, starting July 1, 2022 thru June 30, 2024. Motion: Emily Altman, Second by: Garrett Sawyer |
| | AYES: <u>9</u> NOES: <u>0</u> ABSTAIN: <u>0</u> Approved Unanimously. |

| BOARD COMMITTEE REPORTS (CONTINUED) | | | | | | | | | | | | |
|--|---|--|--|--|--|--|--|--|--|--|--|--|
| Governance Chair (Continued) <u>Emily Altman</u> | Elections: Motion to appoint She July 1, 2022 thru June Motion: Emily Altman | 30, 2024. | | f the LBOT to serve a 2 year term, starting | | | | | | | | |
| | AYES: <u>9</u> | NOES: <u>0</u> | ABSTAIN: <u>0</u> | Approved Unanimously. | | | | | | | | |
| | | UNFINISHE | D BUSINESS | | | | | | | | | |
| Councilmembers to the to build on the relation | nank them for their supp | ort using the On o suggested not | e Pager Mr. Firestin bringing up the Co | members reaching out to their respective ne provided (not ask for money). Continue onceptual Design of the Main Library and <i>y</i> that was allocated. | | | | | | | | |
| | | NEW BU | JSINESS | | | | | | | | | |
| of VCU's Reading an and Dr. Tamilah Rich will work with RPL | d Early Education Depa nardson, Director of Ear | artment, Dr. Cyr ly Childhood L an Beth Morris | nthia Hutchinson, I earning of the Virg on programs for ea | ch included Dr. Joan Rhodes, Chairperson Director of VCU's Literacy Institute/Excel, ginia Department of Education. This team arly literacy for all children in the City of | | | | | | | | |
| libraries with strong the ALA conference Library in Washing rounded resource gr | g early literacy program e with the same focus , DC. Third, Ms. Pete | mming, which . Mr. Firesting rson will be loo parents to have | Mr. Firestine wil e will also be foll- oking at partners a resource guide | the experts above. Second, identifying l be exploring libraries while attending owing up with the Martin Luther King with early literacy goals to have a well- in early education. Once Ms. Peterson ers in 3-4 months. | | | | | | | | |
| | | | | | | | | | | | | |

There being no further business, the meeting was adjourned at 1:14pm by unanimous consensus from the members that were present in the meeting.

The next meeting will be held on Wednesday, July 27, 2022, for a Regular Monthly Meeting at the North Avenue Branch Library located at 2901 North Avenue, Richmond, Virginia 23222, if the meeting room is available. Ms. Pack will confirm meeting room location with the members.

Approved:

Mr. William Chair

Recorder: Gianna Pack, CAP Senior Executive Assistant

Director's Report July 2022 Director Activities:

- Jul 4 Libraries Closed 4th of July Holiday
- Jul 5 City Council Special Meeting Virtual
- Jul 7 Toured the Ginter House
- Jul 11 RPL Master Plan UDC Regroup Meeting with Architect Virtual
- Jul 12 VMHC Award Reception Receive Grant
- Jul 14 Education and Human Services Standing Committee Virtual
- Jul 18 City Council Special Meeting Virtual
- Jul 18 RPL Conceptual Design Document Meeting Main Library
- Jul 19-20 Strategy Alignment/Team Development Retreat Main Library
- Jul 21 Literacy Coalition Meeting The Station; The Rails
- Jul 21 Meet with John Bryan to Discuss the James River Book Main Library
- Jul 25 City Council Informal and Council Meetings City Hall

Hiring Update:

- July 2022 Hiring Update:
 - 0 0046 FTE Library Technician Senior for Broad Rock Branch In Progress for Posting: 07/21/2022
 - 0175 PTE Library Associate for Broad Rock Branch In Progress: 07/11/2022
 - 0 0085 PTE Library Technician for Broad Rock Branch In Progress: 07/11/2022
 - $\circ~0177$ PTE Library Technician for Broad Rock Branch In Progress: 07/11/2022
 - 0 0178 PTE Library Technician for Broad Rock Branch In Progress: 07/11/2022
 - 0 0079 FTE Library/Community Services Manager Offer in Progress: 07/21/2022
- North Avenue Branch Library welcomes (0072) FTE Library Associate Craig Gill-Walker on July 18, 2022
- Westover Hills Branch Library/Community Services Manager Tori Nunnally resigned effective July 8, 2022.
- Broad Rock Branch Library Technician, Senior David Fahey resigned effective July 15, 2022.
- Main Library welcomes Ben Himmelfarb (0096) FTE Library/Community Services Manager effective July 30, 2022
- Hull Street Branch welcomes Meldon Jenkins-Jones (0101) FTE Library/Community Services Manager effective July 30, 2022

VCU Common Book: The VCU Common Book for 2022 – 2023 is *The Organ Thieves: The Shocking Story of the First Heart Transplant in the Segregated South* by Chip Jones. The Richmond Public Library (RPL) Foundation funded the purchase of 500 copies for RPL, which will be given away for free to any community members who request them. The books can be used by individuals or book groups (people can come claim more than one book).

Library/Community Services Manager Ben Himmelfarb is preparing and sending to every branch a box of books that have an RPLF sticker on the back and a Discussion Guide pamphlet inserted in the front, as well as flyers for public programs related to the Common Book that will be held in September and October 2022.

Copies of *The Organ Thieves* book and flyers will be displayed starting August 1 at all RPL locations. The VCU Common Book website is <u>https://commonbook.vcu.edu/</u>.

| CIRCULATIO | N FY22 | 2 | | | | | | | | | | | | |
|-------------|--------|--------|-------|-------|-------|-------|-------|-------|-------|-------|-------|-------|-------|---------|
| LOCATION | FY | JUL | AUG | SEP | ост | NOV | DEC | JAN | FEB | MAR | APR | MAY | JUN | Total |
| | FY19 | 8,429 | 8,074 | 8,103 | 7,888 | 7,303 | 6,144 | 7,099 | 6,630 | 8,077 | 6,712 | 6,436 | 7,110 | 88,005 |
| Dolmont | FY20 | 7,451 | 7,560 | 7,207 | 7,097 | 5,795 | 5,963 | 6,495 | 6,449 | 3,028 | 11 | 6 | 1,044 | 58,106 |
| Belmont | FY21 | 4,292 | 4,463 | 3,675 | 3,715 | 3,895 | 3,662 | 3,663 | 3,576 | 3,888 | 3,924 | 5,400 | 6,455 | 50,608 |
| | FY22 | 10,105 | 7,973 | 7,528 | 7,249 | 7,173 | 6,764 | 7,283 | 7,235 | 7,934 | 7,118 | 7,967 | 7,424 | 91,753 |
| | | | | | | | | | | | | | | |
| | FY19 | 3,910 | 3,609 | 2,671 | 3,217 | 2,505 | 2,086 | 2,488 | 2,801 | 2,843 | 2,389 | 2,419 | 3,119 | 34,057 |
| Broad Rock | FY20 | 3,652 | 3,036 | 2,939 | 2,998 | 2,323 | 2,389 | 2,331 | 2,347 | 1,166 | 5 | 10 | 291 | 23,487 |
| BIOAU ROCK | FY21 | 1,570 | 1,791 | 1,373 | 1,277 | 1,254 | 1,203 | 1,115 | 913 | 1,096 | 954 | 979 | 1,403 | 14,928 |
| | FY22 | 2,105 | 2,733 | 2,315 | 2,073 | 1,945 | 1,579 | 1,545 | 1,502 | 1,667 | 1,624 | 1,641 | 1,581 | 22,310 |
| | | | | | | | | | | | | | | |
| | FY19 | 2,996 | 2,648 | 2,614 | 2,820 | 2,587 | 2,176 | 2,915 | 2,451 | 2,249 | 2,046 | 2,087 | 2,534 | 30,123 |
| East End | FY20 | 2,696 | 2,663 | 2,476 | 2,574 | 2,020 | 2,240 | 2,219 | 2,431 | 1,061 | 15 | 0 | 381 | 20,776 |
| East Enu | FY21 | 1,431 | 1,738 | 1,493 | 1,493 | 1,599 | 1,621 | 1,673 | 1,427 | 1,575 | 1,539 | 1768 | 2,317 | 19,674 |
| | FY22 | 2,519 | 2,799 | 3,073 | 3,039 | 3,149 | 2,993 | 3,230 | 2,928 | 2,992 | 2,897 | 3061 | 2,830 | 35,510 |
| | | | | | | | | | | | | | | |
| | FY19 | 5,211 | 5,163 | 4,864 | 4,278 | 3,762 | 2,812 | 3,864 | 3,653 | 4,408 | 3,384 | 4,174 | 4,381 | 49,954 |
| Ginter Park | FY20 | 4,397 | 4,580 | 4,030 | 3,823 | 3,332 | 3,021 | 3,599 | 3,327 | 1,690 | 0 | 0 | 736 | 32,535 |
| Ginter Park | FY21 | 2,829 | 3,198 | 2,523 | 2,227 | 1,992 | 1,836 | 1,906 | 2,019 | 2,278 | 2380 | 2953 | 3,965 | 30,106 |
| | FY22 | 4,175 | 4,452 | 4,292 | 3,990 | 3,754 | 3,074 | 3,671 | 3,585 | 4,340 | 3877 | 4015 | 4,821 | 48,046 |
| | | | | | | | | | | | | | | |
| | FY19 | 2,010 | 2,305 | 3,323 | 1,844 | 1,838 | 1,852 | 2,287 | 1,870 | 1,854 | 1,828 | 1,976 | 2,026 | 25,013 |
| Hull Street | FY20 | 3,082 | 1,912 | 2,065 | 2,508 | 2,128 | 2,012 | 2,012 | 1,846 | 1,020 | 6 | 14 | 377 | 18,982 |
| Tun Sheet | FY21 | 873 | 1,231 | 916 | 1,231 | 1,135 | 1,108 | 1,254 | 825 | 1,368 | 1,432 | 1,555 | 1,481 | 14,409 |
| | FY22 | 1,884 | 2,141 | 1,986 | 2,144 | 2,014 | 2,475 | 2,397 | 2,324 | 2,634 | 2,361 | 2,065 | 2,046 | 26,471 |
| | | | | | | | | | | | | | | |
| | FY19 | 8,719 | 8,877 | 8,655 | 9,774 | 9,099 | 8,202 | 9,418 | 8,749 | 9,621 | 9,177 | 8,795 | 9,300 | 108,386 |
| Main | FY20 | 10,098 | 9,666 | 8,766 | 9,068 | 7,683 | 7,728 | 8,141 | 8,884 | 4,104 | 1,067 | 40 | 916 | 76,161 |
| IVIAIII | FY21 | 4,804 | 4,167 | 3,259 | 3,252 | 3,164 | 3,266 | 2,909 | 2,750 | 3,071 | 3,714 | 4,652 | 5,589 | 44,597 |
| | FY22 | 6,925 | 7,554 | 6,708 | 6,748 | 6,810 | 6,026 | 6,904 | 7,269 | 8,068 | 6,675 | 6,442 | 6,757 | 82,886 |
| | | | | | | | | | | | | | | |

| CIRCULATIO | N FY22 | | |) | | | | | | | | | | |
|----------------|--------|--------|--------|--------|--------|--------|--------|--------|--------|--------|--------|--------|--------|---------|
| LOCATION | FY | JUL | AUG | SEP | ост | NOV | DEC | JAN | FEB | MAR | APR | MAY | JUN | Total |
| | FY19 | 2,979 | 2,493 | 2,709 | 2,918 | 2,390 | 2,059 | 2,604 | 2,264 | 2,367 | 2,887 | 2,243 | 2,657 | 30,570 |
| North Avenue | FY20 | 2,962 | 2,210 | 2,462 | 2,197 | 1,689 | 1,925 | 2,731 | 1,722 | 865 | 91 | 15 | 170 | 19,039 |
| North Avenue | FY21 | 692 | 820 | 695 | 526 | 750 | 891 | 689 | 566 | 870 | 1,345 | 2,007 | 1,878 | 11,729 |
| | FY22 | 2,003 | 2,229 | 2,141 | 2,241 | 2,041 | 1,724 | 1,755 | 1,850 | 2,256 | 1,825 | 1,783 | 1,706 | 23,554 |
| | | | | | | | | | | | | | | |
| | FY19 | 11,660 | 11,438 | 10,076 | 10,172 | 8,539 | 7,313 | 9,145 | 7,434 | 9,007 | 8,380 | 8,746 | 9,681 | 111,591 |
| West End | FY20 | 11,712 | 10,702 | 9,142 | 8,743 | 8,067 | 8,072 | 9,006 | 9,183 | 4,541 | 80 | 127 | 1,897 | 81,272 |
| West Enu | FY21 | 6,888 | 6,701 | 5,819 | 5,107 | 5,039 | 5,639 | 5,192 | 4,873 | 5,769 | 6,685 | 9,084 | 10,859 | 77,655 |
| | FY22 | 12,036 | 12,125 | 11,087 | 10,998 | 9,998 | 9,073 | 10,369 | 10,305 | 11,090 | 10,253 | 11,113 | 12,224 | 130,671 |
| | | | | | | | | | | | | | | |
| | FY19 | 8,071 | 7,787 | 7,566 | 7,102 | 6,120 | 5,364 | 7,072 | 6,155 | 6,511 | 6,120 | 5,793 | 6,435 | 80,096 |
| Westover Hills | FY20 | 7,419 | 7,175 | 5,888 | 6,137 | 5,631 | 5,376 | 6,043 | 6,342 | 2,946 | 70 | 8 | 1,561 | 54,596 |
| | FY21 | 5,425 | 6,884 | 5,627 | 5,513 | 4,323 | 4,315 | 4,074 | 4,151 | 4,815 | 4,246 | 4,702 | 6,244 | 60,319 |
| | FY22 | 7,604 | 8,163 | 7,214 | 8,653 | 7,649 | 6,836 | 7,650 | 6,983 | 7,908 | 7,144 | 7,833 | 7,803 | 91,440 |
| | _ | | | | | | | | | | | | | |
| | FY19 | 5,985 | 6,407 | 5,683 | 5,581 | 5,278 | 5,874 | 6,375 | 5,874 | 6,532 | 6,132 | 6,424 | 6,798 | 72,943 |
| E-Content | FY20 | 7,526 | 7,283 | 6,250 | 5,145 | 4,926 | 5,365 | 6,125 | 5,380 | 6,643 | 9,558 | 11,344 | 10,649 | 86,194 |
| E-oontent | FY21 | 12,811 | 12,564 | 11,976 | 11,413 | 10,990 | 13,742 | 14,912 | 15,034 | 15,990 | 12,429 | 12,782 | 12,108 | 156,751 |
| | FY22 | 12,630 | 13,139 | 11,175 | 10,431 | 11,019 | 11,061 | 13,230 | 11,146 | 11,981 | 12,939 | 14,980 | 14,655 | 148,386 |
| | | | | | | | | | | | | | | |
| | FY19 | 59,970 | 58,801 | 56,264 | 55,594 | 49,421 | 43,882 | 53,267 | 47,881 | 53,469 | 49,055 | 49,093 | 54,041 | 630,738 |
| TOTALS | FY20 | 60,995 | 56,787 | 51,225 | 50,290 | 43,594 | 44,091 | 48,702 | 47,911 | 27,064 | 10,903 | 11,564 | 18,022 | 471,148 |
| | FY21 | 41,615 | 43,557 | 37,356 | 35,754 | 34,141 | 37,283 | 37,387 | 36,134 | 40,720 | 38,648 | 45,882 | 52,299 | 480,776 |
| | FY22 | 61,986 | 63,308 | 57,519 | 57,566 | 55,552 | 51,605 | 58,034 | 55,127 | 60,870 | 56,713 | 60,900 | 61,847 | 701,027 |
| | | | | | | | | | | | | | | |

| PROGRAMS FY2022 | Jul-21 | Aug- 21 | Sep- 21 | Oct- 21 | Nov- 21 | Dec- 21 | Jan- 22 | Feb- 22 | Mar- 22 | Apr- 22 | May- 22 | Jun- 22 | TOTAL FY22 | TOTAL FY21 |
|----------------------|--------|------------|------------|------------|------------|------------|------------|------------|------------|------------|------------|------------|---------------|---------------|
| Belmont | | | | | | | | | | | | | | |
| Adult Programs | 0 | 1 | 1 | 1 | 1 | 0 | 0 | 0 | 1 | 4 | 7 | 7 | 23 | 1 |
| Adult Attend | 0 | 4 | 4 | 4 | 4 | 0 | 0 | 0 | 6 | 13 | 175 | 29 | 239 | 38 |
| Young Adult Programs | 0 | 0 | 0 | 0 | 0 | 0 | 0 | 0 | 0 | 0 | 0 | 0 | 0 | 0 |
| Young Adult Attend | 0 | 0 | 0 | 0 | 0 | 0 | 0 | 0 | 0 | 0 | 0 | 0 | 0 | 0 |
| Juvenile Programs | 1 | 0 | 0 | 0 | 0 | 0 | 0 | 0 | 0 | 1 | 1 | 0 | 3 | 1 |
| Juvenile Attend | 7 | 0 | 0 | 0 | 0 | 0 | 0 | 0 | 0 | 9 | 7 | 0 | 23 | 0 |
| Total Attend | 7 | 4 | 4 | 4 | 4 | 0 | 0 | 0 | 6 | 22 | 182 | 29 | 262 | 38 |
| Total Programs | 1 | 1 | 1 | 1 | 1 | 0 | 0 | 0 | 1 | 5 | 8 | 7 | 26 | 2 |
| Broad Rock | | | | | | | | | | | | | | |
| Adult Programs | 2 | 2 | 0 | 0 | 3 | 0 | 0 | 0 | 2 | 0 | 2 | 6 | 17 | 1 |
| Adult Attend | 68 | 51 | 0 | 0 | 3 | 0 | 0 | 0 | 1 | 0 | 1 | 6 | 130 | 53 |
| Young Adult Programs | 0 | 0 | 0 | 0 | 0 | 0 | 0 | 0 | 0 | 0 | 0 | 1 | 1 | 0 |
| Young Adult Attend | 0 | 0 | 0 | 0 | 0 | 0 | 0 | 0 | 0 | 0 | 0 | 4 | 4 | 0 |
| Juvenile Programs | 4 | 1 | 3 | 5 | 1 | 0 | 0 | 0 | 0 | 8 | 8 | 5 | 35 | 9 |
| Juvenile Attend | 55 | 6 | 14 | 12 | 3 | 0 | 0 | 0 | 0 | 50 | 29 | 38 | 207 | 84 |
| Total Attend | 123 | 57 | 14 | 12 | 6 | 0 | 0 | 0 | 1 | 50 | 30 | 48 | 341 | 137 |
| Total Programs | 6 | 3 | 3 | 5 | 4 | 0 | 0 | 0 | 2 | 8 | 10 | 12 | 53 | 10 |
| East End | | | | | | | | | | | | | | |
| Adult Programs | 0 | 6 | 5 | 0 | 14 | 7 | 2 | 8 | 11 | 4 | 5 | 8 | 70 | 2 |
| Adult Attend | 0 | 102 | 34 | 0 | 114 | 30 | 35 | 34 | 73 | 70 | 42 | 76 | 610 | 35 |
| Young Adult Programs | 4 | 5 | 2 | 2 | 3 | 4 | 3 | 3 | 4 | 6 | 6 | 4 | 46 | 3 |
| Young Adult Attend | 37 | 71 | 18 | 12 | 49 | 54 | 41 | 45 | 53 | 35 | 37 | 17 | 469 | 10 |
| Juvenile Programs | 7 | 5 | 4 | 3 | 4 | 5 | 5 | 4 | 7 | 9 | 4 | 11 | 68 | 5 |
| Juvenile Attend | 40 | 104 | 43 | 46 | 24 | 40 | 49 | 58 | 86 | 150 | 78 | 260 | 978 | 23 |
| Total Attend | 77 | 277 | 95 | 58 | 187 | 124 | 125 | 137 | 212 | 255 | 157 | 353 | 2,057 | 68 |
| Total Programs | 11 | 16 | 11 | 5 | 21 | 16 | 10 | 15 | 22 | 19 | 15 | 23 | 184 | 10 |

| PROGRAMS FY2022 (CONTINUED) | Jul-21 | Aug- 21 | Sep- 21 | Oct- 21 | Nov- 21 | Dec- 21 | Jan- 22 | Feb- 22 | Mar- 22 | Apr- 22 | May- 22 | Jun- 22 | TOTAL FY22 | TOTAL FY21 |
|--------------------------------|--------|------------|------------|------------|------------|------------|------------|------------|------------|------------|------------|------------|---------------|---------------|
| Ginter Park | | | | | | | | | | | | | | |
| Adult Programs | 0 | 0 | 0 | 0 | 0 | 0 | 0 | 0 | 1 | 1 | 2 | 2 | 6 | 0 |
| Adult Attend | 0 | 0 | 0 | 0 | 0 | 0 | 0 | 0 | 3 | 2 | 7 | 3 | 15 | 0 |
| Young Adult Programs | 0 | 0 | 0 | 0 | 0 | 0 | 0 | 0 | 0 | 0 | 0 | 0 | 0 | 0 |
| Young Adult Attend | 0 | 0 | 0 | 0 | 0 | 0 | 0 | 0 | 0 | 0 | 0 | 0 | 0 | 0 |
| Juvenile Programs | 5 | 3 | 2 | 3 | 2 | 1 | 4 | 0 | 0 | 8 | 4 | 4 | 36 | 2 |
| Juvenile Attend | 20 | 0 | 2 | 3 | 6 | 2 | 15 | 0 | 0 | 22 | 5 | 14 | 89 | 8 |
| Total Attend | 20 | 0 | 2 | 3 | 6 | 2 | 15 | 0 | 3 | 24 | 12 | 17 | 104 | 8 |
| Total Programs | 5 | 3 | 2 | 3 | 2 | 1 | 4 | 0 | 1 | 9 | 6 | 6 | 42 | 2 |
| Hull Street | | | | | | | | | | | | | | |
| Adult Programs | 0 | 0 | 0 | 0 | 0 | 0 | 0 | 0 | 0 | 1 | 2 | 9 | 12 | 0 |
| Adult Attend | 0 | 0 | 0 | 0 | 0 | 0 | 0 | 0 | 0 | 1 | 1 | 46 | 48 | 0 |
| Young Adult Programs | 0 | 0 | 0 | 0 | 0 | 0 | 0 | 0 | 0 | 0 | 0 | 0 | 0 | 0 |
| Young Adult Attend | 0 | 0 | 0 | 0 | 0 | 0 | 0 | 0 | 0 | 0 | 0 | 0 | 0 | 0 |
| Juvenile Programs | 3 | 1 | 0 | 0 | 0 | 0 | 0 | 0 | 0 | 5 | 3 | 3 | 15 | 16 |
| Juvenile Attend | 21 | 17 | 0 | 0 | 0 | 0 | 0 | 0 | 0 | 28 | 11 | 22 | 99 | 137 |
| Total Attend | 21 | 17 | 0 | 0 | 0 | 0 | 0 | 0 | 0 | 29 | 12 | 68 | 147 | 137 |
| Total Programs | 3 | 1 | 0 | 0 | 0 | 0 | 0 | 0 | 0 | 6 | 5 | 12 | 27 | 16 |
| Main | | | | | | | | | | | | | | |
| Adult Programs | 5 | 6 | 10 | 7 | 6 | 6 | 3 | 5 | 11 | 4 | 7 | 5 | 75 | 6 |
| Adult Attend | 652 | 53 | 382 | 197 | 234 | 119 | 155 | 251 | 321 | 50 | 381 | 240 | 3,035 | 34 |
| Young Adult Programs | 1 | 1 | 1 | 1 | 1 | 0 | 2 | 3 | 3 | 2 | 1 | 1 | 17 | 2 |
| Young Adult Attend | 4 | 0 | 5 | 7 | 2 | 0 | 4 | 12 | 4 | 56 | 5 | 10 | 109 | 27 |
| Juvenile Programs | 3 | 5 | 9 | 13 | 11 | 12 | 7 | 16 | 0 | 6 | 15 | 20 | 117 | 2 |
| Juvenile Attend | 29 | 81 | 81 | 145 | 153 | 242 | 110 | 238 | 0 | 72 | 149 | 357 | 1,657 | 17 |
| Total Attend | 685 | 134 | 468 | 349 | 389 | 361 | 269 | 501 | 325 | 178 | 535 | 607 | 4,801 | 78 |
| Total Programs | 9 | 12 | 20 | 21 | 18 | 18 | 12 | 24 | 14 | 12 | 23 | 26 | 209 | 10 |

| PROGRAMS FY2022 (CONTINUED) | Jul-21 | Aug- 21 | Sep- 21 | Oct- 21 | Nov- 21 | Dec- 21 | Jan- 22 | Feb- 22 | Mar- 22 | Apr- 22 | May- 22 | Jun- 22 | TOTAL FY22 | TOTAL FY21 |
|--------------------------------|--------|------------|------------|------------|------------|------------|------------|------------|------------|------------|------------|------------|---------------|---------------|
| North Avenue | | | | | | | | | | | | | | |
| Adult Programs | 6 | 4 | 5 | 4 | 4 | 4 | 3 | 4 | 3 | 11 | 6 | 2 | 56 | 8 |
| Adult Attend | 25 | 29 | 45 | 115 | 55 | 268 | 8 | 36 | 53 | 47 | 59 | 26 | 766 | 273 |
| Young Adult Programs | 2 | 1 | 1 | 1 | 1 | 0 | 1 | 1 | 0 | 0 | 0 | 0 | 8 | 17 |
| Young Adult Attend | 8 | 6 | 20 | 12 | 6 | 0 | 10 | 10 | 0 | 0 | 0 | 0 | 72 | 102 |
| Juvenile Programs | 3 | 0 | 1 | 1 | 1 | 1 | 0 | 1 | 0 | 0 | 3 | 4 | 15 | 0 |
| Juvenile Attend | 25 | 0 | 45 | 50 | 22 | 7 | 0 | 24 | 0 | 0 | 45 | 51 | 269 | 0 |
| Total Attend | 58 | 35 | 110 | 177 | 83 | 275 | 18 | 70 | 53 | 47 | 104 | 77 | 1,107 | 375 |
| Total Programs | 11 | 5 | 7 | 6 | 6 | 5 | 4 | 6 | 3 | 11 | 9 | 6 | 79 | 25 |
| West End | | | | | | | | | | | | | | |
| Adult Programs | 1 | 3 | 1 | 3 | 5 | 3 | 0 | 0 | 1 | 2 | 5 | 6 | 30 | 7 |
| Adult Attend | 8 | 59 | 20 | 19 | 34 | 12 | 0 | 0 | 10 | 18 | 20 | 89 | 289 | 51 |
| Young Adult Programs | 1 | 1 | 1 | 0 | 0 | 0 | 0 | 0 | 0 | 0 | 0 | 1 | 4 | 1 |
| Young Adult Attend | 7 | 3 | 10 | 0 | 0 | 0 | 0 | 0 | 0 | 0 | 0 | 6 | 26 | 8 |
| Juvenile Programs | 11 | 9 | 11 | 10 | 9 | 9 | 11 | 12 | 12 | 12 | 11 | 11 | 128 | 10 |
| Juvenile Attend | 133 | 147 | 120 | 110 | 46 | 12 | 47 | 74 | 50 | 98 | 116 | 161 | 1,114 | 215 |
| Total Attend | 148 | 209 | 150 | 129 | 80 | 24 | 47 | 74 | 60 | 116 | 136 | 256 | 1,429 | 274 |
| Total Programs | 13 | 13 | 13 | 13 | 14 | 12 | 11 | 12 | 13 | 14 | 16 | 18 | 162 | 18 |
| Westover Hills | | | | | | | | | | | | | | |
| Adult Programs | 1 | 2 | 3 | 2 | 3 | 2 | 1 | 3 | 2 | 4 | 2 | 7 | 32 | 2 |
| Adult Attend | 3 | 10 | 25 | 8 | 28 | 3 | 3 | 23 | 11 | 50 | 11 | 62 | 237 | 11 |
| Young Adult Programs | 0 | 0 | 0 | 1 | 1 | 1 | 1 | 1 | 0 | 1 | 0 | 1 | 7 | 0 |
| Young Adult Attend | 0 | 0 | 0 | 15 | 15 | 15 | 6 | 12 | 0 | 2 | 0 | 22 | 87 | 0 |
| Juvenile Programs | 3 | 5 | 3 | 4 | 4 | 6 | 2 | 2 | 3 | 12 | 11 | 13 | 68 | 5 |
| Juvenile Attend | 71 | 248 | 143 | 131 | 134 | 268 | 61 | 36 | 92 | 187 | 240 | 342 | 1,953 | 386 |
| Total Attend | 74 | 258 | 168 | 154 | 177 | 286 | 70 | 71 | 103 | 239 | 251 | 426 | 2,277 | 397 |
| Total Programs | 4 | 7 | 6 | 7 | 8 | 9 | 4 | 6 | 5 | 17 | 13 | 21 | 107 | 7 |
| Grand Total Attend | 1,213 | 991 | 1,011 | 886 | 932 | 1,072 | 544 | 853 | 763 | 960 | 1,419 | 1,881 | 12,525 | 1,512 |
| Grand Total Programs | 63 | 61 | 63 | 61 | 74 | 61 | 45 | 63 | 61 | 101 | 105 | 131 | 889 | 100 |

| DOOR COUNT FY2022 | Jul-21 | Aug- 21 | Sep- 21 | Oct- 21 | Nov- 21 | Dec- 21 | Jan- 22 | Feb- 22 | Mar- 22 | Apr- 22 | May- 22 | Jun- 22 | TOTAL |
|-------------------|--------|------------|------------|------------|------------|------------|------------|------------|------------|------------|------------|------------|---------|
| Belmont | 3,415 | 3,785 | 3,820 | 3,494 | 3,295 | 3,981 | 3,703 | 3,454 | 4,171 | 3,967 | 4,097 | 4,052 | 45,234 |
| Broad Rock | 2,721 | 3,917 | 2,834 | 2,868 | 2,101 | 1,871 | 1,869 | 2,569 | 3,852 | 2,606 | 2,890 | 2,859 | 32,957 |
| East End | 2,719 | 2,531 | 2,583 | 2,737 | 2,319 | 2,357 | 2,440 | 2,438 | 3,018 | 3,034 | 2,935 | 3,279 | 32,390 |
| Ginter Park | 2,237 | 2,820 | 2,985 | 2,875 | 2,407 | 3,005 | 3,210 | 3,302 | 3,867 | 3,570 | 3,540 | 3,919 | 37,737 |
| Hull Street | 2,636 | 2,351 | 2,439 | 2,421 | 2,395 | 2,690 | 2,927 | 3,087 | 3,885 | 4,446 | 4,358 | 3,401 | 37,036 |
| Main | 6,480 | 7,114 | 6,412 | 6,537 | 6,328 | 6,333 | 5,647 | 6,555 | 8,136 | 8,113 | 6,554 | 7,471 | 81,680 |
| North Avenue | 3,104 | 3,228 | 2,782 | 3,680 | 5,573 | 6,248 | 5,857 | 3,341 | 3,999 | 3,193 | 3,613 | 7,438 | 52,056 |
| West End | 3,040 | 2,373 | 2,751 | 2,645 | 2,301 | 2,188 | 2,468 | 2,414 | 2,893 | 2,680 | 2,670 | 3,364 | 31,787 |
| Westover Hills | 4,333 | 4,500 | 6,096 | 7,771 | 7,800 | 7,043 | 8,878 | 4,029 | 3,837 | 6,550 | 6,721 | 10,039 | 77,597 |
| TOTALS FY22: | 30,685 | 32,619 | 32,702 | 35,028 | 34,519 | 35,716 | 36,999 | 31,189 | 37,658 | 38,159 | 37,378 | 45,822 | 428,474 |
| TOTALS FY21: | 15,077 | - | - | - | - | - | - | - | - | 17,689 | 15,223 | 23,380 | 74,369 |
| TOTALS FY20: | 81,759 | 79,026 | 71,250 | 70,158 | 57,245 | 2,729 | 62,154 | 64,890 | 30,917 | - | - | - | 570,128 |

<u>NOTE(S)</u>: Westover Hills Branch Library received a new Door Counter in October 2021. Numbers are skewed.

COVID-19 Impact: Door Count is specific only to when libraries are open to the public. RPL reopened to the public on April 5, 2021 moving towards expanding services.

| COMPUTER USE FY2022 | Jul-21 | Aug- 21 | Sep-21 | Oct- 21 | Nov- 21 | Dec-21 | Jan- 22 | Feb-22 | Mar-22 | Apr- 22 | May- 22 | Jun-22 | TOTAL |
|----------------------------|--------|------------|--------|------------|------------|--------|------------|--------|--------|------------|------------|--------|---------|
| Belmont Workstation | 455 | 488 | 603 | 539 | 474 | 546 | 592 | 518 | 677 | 654 | 611 | 656 | 6,813 |
| WIFI | 310 | 18 | 222 | 395 | 249 | 252 | 237 | 225 | 311 | 352 | 495 | 574 | 3,640 |
| Broad Rock Workstation | 550 | 316 | 591 | 713 | 567 | 469 | 539 | 531 | 738 | 655 | 691 | 614 | 6,974 |
| WIFI | 189 | - | 201 | 238 | 102 | 116 | 178 | 89 | 170 | 280 | 258 | 329 | 2,150 |
| East End Workstation | 576 | 599 | 0* | 775 | 415 | 466 | 593 | 561 | 669 | 718 | 661 | 720 | 6,753 |
| WIFI | 158 | - | 175 | 272 | 249 | 253 | 315 | 221 | 244 | 336 | 425 | 515 | 3,163 |
| Ginter Park Workstation | 425 | 433 | 470 | 464 | 368 | 361 | 440 | 516 | 559 | 491 | 470 | 537 | 5,534 |
| WIFI | 285 | 190 | 136 | 216 | 208 | 187 | 268 | 196 | 302 | 407 | 495 | 509 | 3,399 |
| Hull Street Workstation | 437 | 549 | 452 | 588 | 441 | 509 | 478 | 449 | 521 | 544 | 519 | 462 | 5,949 |
| WIFI | 262 | 241 | 232 | 323 | 182 | 202 | 310 | 138 | 219 | 325 | 337 | 524 | 3,295 |
| Main Workstation | 1,125 | 1,286 | 1,182 | 1,355 | 1,085 | 1,072 | 1,152 | 1,132 | 1,343 | 1,263 | 1,270 | 1348 | 14,613 |
| WIFI | 1,081 | 1,672 | 959 | 1,508 | 1,382 | 1,212 | 1,708 | 1,298 | 1,272 | 1,861 | 1,973 | 2,417 | 18,343 |
| North Avenue Workstation | 526 | 666 | 525 | 559 | 468 | 444 | 444 | 506 | 705 | 668 | 622 | 565 | 6,698 |
| WIFI | 139 | - | 288 | 456 | 258 | 318 | 284 | 174 | 142 | 265 | 304 | 365 | 2,993 |
| West End Workstation | 336 | 326 | 366 | 354 | 289 | 220 | 327 | 292 | 350 | 336 | 344 | 334 | 3,874 |
| WIFI | 219 | 8 | 287 | 607 | 318 | 306 | 208 | 217 | 310 | 326 | 342 | 463 | 3,611 |
| Westover Hills Workstation | 461 | 507 | 534 | 513 | 408 | 397 | 418 | 474 | 574 | 557 | 540 | 516 | 5,899 |
| WIFI | 334 | 154 | 261 | 317 | 243 | 253 | 218 | 509 | 240 | 366 | 462 | 449 | 3,806 |
| TOTALS FY22: | 7,868 | 7,453 | 7,484 | 10,192 | 7,706 | 7,583 | 8,709 | 8,046 | 9,346 | 10,404 | 10,819 | 11,897 | 107,507 |
| TOTALS FY21: | 6,529 | 1,836 | 2,417 | 2,660 | 2,907 | 2,853 | 2,116 | 1,842 | 2,413 | 3,544 | 4,354 | 6,353 | 39,824 |
| TOTALS FY20: | 28,117 | 28,674 | 26,036 | 27,447 | 21,130 | 22,167 | 25,353 | 25,300 | 12,723 | 1,500 | 792 | 1,612 | 220,851 |

NOTE(S): April 2022 Report: North Avenue Branch Library' workstation stats were unavailable.

September 2021 Report: East End Branch Library's computer was down and could not get obtain stats.

<u>August 2021 Report</u>: Broad Rock, East End, and North Avenue Branches were effected by a glitch in the DIT system where WIFI totals could not be captured in this report.

| TECHNICAL SERVICES - ITEMS BY LOCATION | | | | | | | | | | | | | | |
|--|---------|---------------|-------------|----------------|----------------|-------|-----------------|-------------|-------------------|-----------|--|--|--|--|
| FY2022 | Belmont | Broad Rock | East End | Ginter Park | Hull Street | MAIN | North Avenue | West End | Westover Hills | OverDrive | | | | |
| Jul-21 | 229 | 124 | 179 | 139 | 132 | 392 | 125 | 245 | 189 | 80 | | | | |
| Aug-21 | 263 | 172 | 151 | 156 | 142 | 297 | 131 | 327 | 221 | 223 | | | | |
| Sep-21 | 193 | 120 | 110 | 102 | 107 | 262 | 84 | 228 | 157 | 75 | | | | |
| Oct-21 | 110 | 66 | 83 | 69 | 98 | 182 | 64 | 145 | 89 | 322 | | | | |
| Nov-21 | 139 | 78 | 87 | 77 | 85 | 183 | 67 | 175 | 90 | 191 | | | | |
| Dec-21 | 272 | 163 | 162 | 172 | 145 | 282 | 137 | 286 | 231 | 634 | | | | |
| Jan-22 | 198 | 174 | 116 | 145 | 96 | 198 | 115 | 292 | 187 | 55 | | | | |
| Feb-22 | 181 | 165 | 123 | 134 | 116 | 333 | 99 | 268 | 189 | 5 | | | | |
| Mar-22 | 126 | 97 | 78 | 86 | 76 | 281 | 71 | 196 | 153 | 285 | | | | |
| Apr-22 | 113 | 81 | 75 | 73 | 53 | 274 | 89 | 153 | 91 | 2,486 | | | | |
| May-22 | 141 | 116 | 88 | 72 | 88 | 181 | 78 | 167 | 110 | 444 | | | | |
| Jun-22 | 310 | 262 | 235 | 221 | 228 | 607 | 215 | 348 | 280 | 587 | | | | |
| Branch Total FY22: | 2,275 | 1,618 | 1,487 | 1,446 | 1,366 | 3,472 | 1,275 | 2,830 | 1,987 | 5,387 | | | | |
| Branch Total FY21: | 2,800 | 1,659 | 1,765 | 1,822 | 1,466 | 4,525 | 1,443 | 3,393 | 2,377 | 3,156 | | | | |
| Average: | 190 | 135 | 124 | 121 | 114 | 289 | 106 | 236 | 166 | 449 | | | | |

| NEW PATRON CARDS | | | | | | | | | | | | | |
|----------------------------|-------|-------|-------|-------|-------|-----|-------|-----|-----|-----|-------|-------|--------|
| FY2022 | JUL | AUG | SEP | ОСТ | NOV | DEC | JAN | FEB | MAR | APR | MAY | JUN | Total |
| Belmont | 114 | 134 | 99 | 82 | 71 | 76 | 118 | 90 | 71 | 79 | 84 | 105 | 1,123 |
| Broad Rock | 45 | 61 | 52 | 54 | 61 | 92 | 34 | 52 | 58 | 62 | 51 | 70 | 692 |
| East End | 47 | 48 | 61 | 100 | 49 | 32 | 61 | 50 | 50 | 62 | 49 | 65 | 674 |
| Ginter Park | 28 | 37 | 41 | 35 | 13 | 21 | 29 | 38 | 25 | 45 | 29 | 58 | 399 |
| Hull Street | 70 | 60 | 48 | 65 | 53 | 42 | 61 | 60 | 55 | 48 | 55 | 52 | 669 |
| Main | 217 | 237 | 240 | 541 | 392 | 162 | 237 | 149 | 158 | 148 | 157 | 227 | 2,865 |
| North Avenue | 63 | 50 | 48 | 48 | 29 | 30 | 26 | 32 | 58 | 36 | 58 | 45 | 523 |
| West End | 75 | 85 | 72 | 82 | 34 | 52 | 55 | 52 | 55 | 45 | 63 | 87 | 757 |
| Westover Hills | 79 | 78 | 84 | 95 | 70 | 47 | 70 | 64 | 60 | 80 | 71 | 72 | 870 |
| Online Registration E-Card | 317 | 428 | 319 | 365 | 300 | 325 | 518 | 397 | 389 | 352 | 400 | 389 | 4,499 |
| Total FY22: | 1,055 | 1,218 | 1,064 | 1,467 | 1,072 | 879 | 1,209 | 984 | 979 | 957 | 1,017 | 1,170 | 13,071 |
| Total FY21: | 648 | 464 | 717 | 455 | 392 | 423 | 395 | 420 | 432 | 594 | 758 | 988 | 6,686 |

Richmond Public Library FY22 Operating Budget as of June 30, 2022

| | | | | | Actual and | | Balance |
|---------|--------------------------------|------|-----------------------------|---------|--------------|----------------------------|---------------------|
| | | | | E | Encumbered | % | Available |
| ACCOUNT | DESCRIPTION | | Budget | | 30-Jun-22 | Spent | 30-Jun-22 |
| 60000 | SALARIES - FULL TIME | \$ | 3,081,366 | \$ | 2,852,765 | 92.6% | \$ 228,601 |
| 61000 | SALARIES - PART TIME | \$ | 177,086 | \$ | 134,571 | 76.0% | \$ 42,515 |
| 62000 | SALARIES - TEMPORARY | \$ | 10,000 | \$ | 11,210 | 0.0% | \$ (1,210) |
| 63000 | FICA | \$ | 185,446 | \$ | 189,565 | 102.2% | \$ (4,119) |
| 63001 | RET CON RSRS | \$ | 653,698 | \$ | 729,508 | 111.6% | \$ (75,810) |
| 63002 | MEDCARE FICA | \$ | 43,370 | \$ | 44,334 | 102.2% | \$ (963) |
| 63003 | GROUP LIFE | \$ | 17,471 | \$ | 17,992 | 103.0% | \$ (521) |
| 63006 | H/C ACT TEMP | \$ | 589,620 | \$ | 546,941 | 92.8% | \$ 42,679 |
| 63008 | STATE UNEMPLOYMENT | \$ | 1 <u>-</u> 1 | \$ | 914 | 0.0% | (914) |
| 63011 | HEALTH SAVINGS | \$ | | \$ | 6,188 | 0.0% | (6,188) |
| 64104 | EDUCATION PAY | | - | \$ | 21,960 | 0.0% | (21,960) |
| 64105 | BONUS PAY | \$ | 252,336 | \$ | 167,040 | 0.0% | 85,296 |
| 64110 | VRIP INCENTIVE | \$ | 202,000 | \$ | - | 0.0% | - |
| 04110 | Personnel Expenses | \$ | 5,010,393 | \$ | 4,722,987 | 94.3% | 287,406 |
| 71141 | BOOKS | \$ | 519,105 | \$ | 506,888 | 97.6% | 12,217 |
| 71141 | DATABASES | \$ | 515,105 | \$ | 500,000 | 0.0% | 12,217 |
| 71141 | MULTIMEDIA PRODUCTS | \$ | - 2,456 | ф \$ | - 600 | 24.4% | - 1,856 |
| 72122 | MAGS & NEWSPAPER | | 29,277 | φ \$ | 7,047 | 24.1% | 22,230 |
| 12122 | | 1.0 | 550,838 | э \$ | 514,536 | 93.4% | 36,302 |
| 70424 | | - | | | | | |
| 70131 | | - R. | 2,297 | \$ | 2,004 | 87.2% | 293 |
| 70161 | PLANNING MGMT SERVICES | \$ | 223,055 | \$ | 256,659 | 115.1% | (33,604) |
| 70218 | VEHICLE REPAIR | \$ | 2,650 | \$ | 1,520 | 57.4% | 1,130 |
| 70412 | TRANSPORTATION | \$ | - | \$ | 1,234 | 0.0% | (1,234) |
| 70311 | PRINTED SUPPLIES | \$ | 3,000 | \$ | | 0.0% | 3,000 |
| 70413 | MILEAGE ALLOWANCE | \$ | 2,263 | \$ | - | | 2,263 |
| 70551 | SECURITY | \$ | 446,373 | \$ | 283,244 | 63.5% | 163,130 |
| 70552 | CONTRACT AND TEMP PERSONNEL | \$ | 22,000 | \$ | 41,777 | 189.9% | (19,777 |
| 71012 | OFFICE STATIONARY SUPPLIES | \$ | 3,047 | \$ | 2,669 | 87.6% | 378 |
| 71016 | ADVERTISING | \$ | - | \$ | | 0.0% | \$ S - C |
| 71143 | LIBRARY OPERATING SUPPLIES | \$ | 19,220 | \$ | 6,789 | 35.3% | \$ 12,431 |
| 72113 | POSTAGE | \$ | 4,456 | \$ | 341 | 7.7% | 4,115 |
| 72121 | CONFERENCES & CON | \$ | | \$ | - | 0.0% | \$ 1. - 1 |
| 72123 | MEMBERSHIP DUES | \$ | 677 | \$ | 8,471 | 1251.3% | \$ (7,794) |
| 72124 | TRAINING | \$ | 297 | \$ | 20 | 6.7% | \$ 277 |
| 72131 | COMPUTER SUPPLIES | \$ | 25,662 | \$ | 11,599 | 45.2% | \$ 14,063 |
| 72153 | EQUIPMENT | \$ | 12,200 | \$ | 4,356 | 0.0% | \$ 7,844 |
| 73104 | BANK FEES | \$ | 4 (4) | \$ | 6,416 | 0.0% | \$ (6,416) |
| 76119 | PAGERS | | - | \$ | - | 0.0% | |
| 76652 | PAPER PRODUCTS | \$ | - | \$ | 136 | 0.0% | (136) |
| 77103 | FUEL-D/O VEHICLE | - Ch | 1,921 | \$ | 1,915 | 99.7% | 6 |
| 77104 | VEHICLE MONTHLY STANDING | \$ | 493 | \$ | 493 | 100.1% | (0) |
| 77201 | INTERNAL PRINTING | \$ | - | \$ | - | 0.0% | - |
| 77501 | DIT CHARGES | \$ | | \$ | 3,130 | 0.0% | (3,130 |
| 80001 | DEPRECIATION | \$ | | \$ | - | 0.0% | |
| 80004 | BUILDINGS & STR | \$ | | \$ | | 0.0% | |
| 80006 | EQUIPMENT & OFFICE MAINTENANCE | \$ | 7,160 | \$ | (<u>-</u>) | 0.0% | 7,160 |
| 80007 | VEHICLE EXPENSES | \$ | - | \$ | 949 1 | 0.0% | |
| 95002 | OPERATING TRANS | \$ | - 20 - 20 | \$ | 5555 | 0.0% | |
| 33002 | Other Expenses | \$ | 776,771 | \$ | 632,774 | 81.5% | 143,998 |
| | | | AND REAL PROPERTY OF A DECK | _ | | NO POLICIPACIÓN CON CONTRA | |
| | TOTAL GENERAL FUND | \$ | 6,338,002 | \$ | 5,870,296 | 92.6% | \$ 467,706 |

RICHMOND PUBLIC LIBRARIES - General Fund Budget

Monthly Budget Report June 30, 2022

| | <u></u> | Y2021-22 | FY2021-22 | <u>%</u> | | |
|-----------------------------|-----------|---------------|-----------------|-------------------|----|-------------------|
| <u>General Fund Revenue</u> | | <u>Budget</u> | Actual YTD | <u>Recognized</u> | Un | <u>recognized</u> |
| Lost and Damage Books | \$ | 21,782 | \$ 5,405 | 25% | \$ | 16,377 |
| Reservation - Book Records | \$ | 500 | \$ 220 | 44% | \$ | 280 |
| Room Rental Fees | \$ | 300 | \$ | 0% | \$ | 300 |
| Sales Copy Centers | \$ | 17,476 | \$ 9,330 | 53% | \$ | 8,146 |
| State Library Aide | <u>\$</u> | 170,000 | \$ <u>11</u> | <u>0%</u> | \$ | 170,000 |
| | \$ | 210,058 | \$ 14,955 | 7% | \$ | 195,103 |

General Fund Operating

| General Fund Operating | Ē | Y2021-22 | Ē | Y2021-22 | | | |
|------------------------|----|---------------|----|-----------|-------------------|----|-----------|
| | | <u>Budget</u> | A | ctual YTD | <u>% Expended</u> | Un | obligated |
| Personnel | \$ | 3,520,788 | \$ | 3,187,546 | 91% | \$ | 333,242 |
| Fringes | \$ | 1,489,605 | \$ | 1,535,441 | 103% | \$ | (45,836) |
| Books/Materials | \$ | 550,838 | \$ | 514,536 | 93% | \$ | 36,302 |
| Operating Expenses | \$ | 776,771 | \$ | 632,774 | <u>81%</u> | \$ | 143,998 |
| Total | \$ | 6,338,002 | \$ | 5,870,296 | 93% | \$ | 467,706 |

Encumbrances YTD

\$ 31,570

RICHMOND PUBLIC LIBRARIES - Special Fund Budget

| | <u>F</u> | Y2021-22 | | FY2021-22 | <u>%</u> | | |
|------------------------------|-----------|-------------------|----|-------------------|-------------------|----|-------------------|
| Special Fund Revenue | <u>A</u> | <u>nticipated</u> | 1 | <u>Actual YTD</u> | <u>Recognized</u> | Un | <u>recognized</u> |
| 00314 - Gift to the Library | \$ | <u>80</u> | \$ | 62,142 | 0% | \$ | (62,142) |
| 00308 - Verizon E-Rate Grant | \$ | 65,000 | \$ | 231,676 | 356% | \$ | (166,676) |
| 00309 - Public Law Library | \$ | 229,000 | \$ | 113,612.00 | 50% | \$ | 115,388 |
| 00311 - Gates Foundation | \$ | <u>44</u> | \$ | 25,359 | 0% | \$ | (25,359) |
| 00312 - RPL Foundation | \$ | -5 | \$ | 15,132 | 0% | \$ | (15,132) |
| 00313 - Friends of the RPL | \$ | 25,000 | \$ | 11,432 | 46% | \$ | 13,568 |
| 00000 - Grade Level Reading | <u>\$</u> | 20,000 | \$ | 1 <u></u> 1 | <u>0%</u> | \$ | 20,000 |
| | \$ | 339,000 | \$ | 459,353 | 136% | \$ | (120,353) |

| | <u>FY21</u> | Rollover & | FY2021-22 | | | |
|------------------------------|-------------|------------|-------------------|-------------------|----------|-------------------|
| Special Fund Expeditures | FY2: | 2 Receipts | <u>Actual YTD</u> | <u>% Expended</u> | <u>U</u> | <u>nobligated</u> |
| 00314 - Gift to the Library | \$ | 182,026 | \$ 3,439 | 2% | \$ | 178,587 |
| 00308 - Verizon E-Rate Grant | \$ | (53,923) | \$ (125,228) | 232% | \$ | 71,305 |
| 00309 - Public Law Library | \$ | (98,889) | \$ 267,373 | -270% | \$ | (366,262) |
| Personnel | | | \$ 56,878 | | | |
| Fringes | | | \$ 20,456 | | | |
| Books/Materia | s | | \$ 190,348 | | | |
| Operating Exp | enses | | \$ (310) | | | |
| 00311 - Gates Foundation | \$ | 37,935 | \$ 39,655 | 105% | \$ | (1,720) |
| 00312 - RPL Foundation | \$ | (80,462) | \$ 39,558 | -49% | \$ | (120,020) |
| 00313 - Friends of the RPL | <u>\$</u> | 40,086 | \$ (2,557) | <u>-6%</u> | \$ | 42,643 |
| | \$ | 26,773 | \$ 222,240 | 830% | \$ | (195,467) |
| Encumbrances YTD | | | \$ 218,115 | | | |

Richmond Public Library Foundation, Friends, Groups and Individual Donations FY 2022

Consent Agenda: Deposited Gifts Over \$100 Shown as of July 27, 2022

| | | Current Month | | YTD Account Balance | | | | | |
|---------------|-------------------------|---------------|--------------------|---------------------|--------------|--------------|--|--|--|
| Date of Check | Donor Name | Amount | Purpose/Location | Gift | Foundation | Friends | | | |
| | No donations this month | | | | | | | | |
| | Monthly Total | S - | | | | | | | |
| | | | | | | | | | |
| | | | | | | | | | |
| | | | | | | | | | |
| | YTD Total | \$ 26,929.33 | Year To Date Total | \$ 370.00 | \$ 15,126.98 | \$ 11,432.35 | | | |

The Richmond Public Library Receives Inaugural Commonwealth History Fund Grant | Richmond (rva.gov) July 13, 2022

Press Releases and Announcements

The Richmond Public Library Receives Inaugural Commonwealth History Fund Grant

It is with great excitement that we announce Richmond Public Library (with partner Richmond Public Library Foundation) is one of 12 inaugural recipients to receive a grant from the Virginia Museum of History & Culture's Commonwealth History Fund. Richmond Public Library has been generously awarded \$30,000.00.


The Commonwealth History Fund is made possible by generous funding from Dominion Energy and is administered in partnership with Virginia's Department of Historic Resources. It was established to provide grants annually to history organizations and projects across the state of Virginia. Key selection criteria include: the significance of the project or resource as well as its impact on its community and the Commonwealth; the emphasis of the project on historically underrepresented topics and communities; as well as the need for funding and the urgency of the project. This year \$402,500 was awarded to 12 organizations, and the VMHC plans to give nearly \$2,000,000 over the first five years.

We are incredibly honored to be one of the 12 compelling projects chosen by the Commonwealth History Fund for its inaugural year. Through this amazing opportunity, we will be able to give back to our communities by implementing a project that will help us to continue telling the story of Virginia and have a lasting impact on future generations.

Richmond Public Library will establish a Community Memory Fellow position within the library. The position will be posted in fall of 2022 and is envisioned as a collector, interpreter, historian, and preservationist who will work closely with other cultural institutions across the City of Richmond. The Fellow's work will include collecting oral histories across neighborhoods, faith communities, school communities, sports, and grassroots civic organizations. The goal is to create one publicly accessible location where one can readily access a diverse, wide interpretation of public history. One will be able to learn, engage, and participate in Richmond history through traveling exhibits, outreach programs, and self-guided research.

Library Director Scott Firestine shared, "With a mission to Inform, Enrich, Empower all of Richmond, we see this position as an investment to broaden the notion of what public history is in Richmond and make that history accessible to everyone from students to scholars."

More information on The Commonwealth History Fund can be found at <u>VirginiaHistory.org/HistoryFund</u>.





MYTH: If emergency room doctors know I am a donor, they won't try to save my life. EACT: If you are sick or injured and admitted to the hospital, the number one priority is to save your life. The doctors who work to save your life are not the same doctors involved with organ donation. It is only after every attempt has been made to save your life that donation will be discussed.

MYTH: Your financial or celebrity status is as important as your medical status. FACT: The organ allocation and distribution system is blind to wealth or social status. The length of time it takes to receive a transplant is influenced by a variety of factors including location, severity of illness, physical characteristics (blood type, weight, genetic typing, and size) and length of time on the waiting list. Factors such as ethnicity, gender, age, income or celebrity status are never considered.

<u>MYTH</u>: They might take my organs before I am really dead.

FACT: Organ donation is only accepted following the declaration of death by a doctor not involved in transplantation. In order to donate organs, a patient must be declared dead. Using specific medical criteria, a physician can confirm brain death.

MYTH: It is in my will that I want to be a donor, so I don't have to tell my family about my wishes.

<u>FACT</u>: Have a discussion with your family so they're aware of your wishes, and you should electronically register as an organ donor. You can sign up as an organ donor at www.unos.org, at your local DMV, or Donate Life America (DLA). You may register at your local DMV (state registration) or at DLA (national registration).

Information provided by United Network for Organ Sharing (UNOS). Additional information available at UNOS.org

Public Programs Fall 2022

September 22, 7:00pm Organ Transplantation & Donation Today Ginter Park Library 1200 Westbrook Avenue

September 29, 7:00pm Transplantation, Medical Ethics, and the Pursuit of Equity Main Library 101 E. Franklin Street

October 6, 7:00pm Organ Transplantation & Donation Today Broad Rock Library 4820 Old Warwick Road

October 12, 6:00pm Chip Jones Keynote Address Virginia Commonwealth University Singleton Center 922 Park Avenue

GET IN TOUCH


VCU: Carver Weakley weakleyac@vcu.edu 804-827-0838

RPL: Ben Himmelfarb benjamin.himmelfarb@rva.gov 804-646-2559

UNOS: Bernadette Jay bernadette.jay@unos.org 804-782-4865


Virginia Commonwealth University (VCU)

Common Book 2022





Presented by



Whose Stories? Whose Voices? by Professor Stephanie Rizzi (VCU Department of Focused Inquiry)

I must admit that when I learned that *The Organ Thieves* would be the VCU Common Book selection for Fall 2022, my feelings were mixed. On the one hand, it is important that stories like these are unearthed and discussed, on the other, to those of us with lived experience, having our historical trauma splayed out before audiences who can never know what being Black in America is truly like, can be a kind of trauma all on its own.

I am a third generation Richmonder. My grandparents moved to Church Hill in 1958 during the height of white flight. Both of my parents were life-long Church Hill residents. I was born at MCV just a year after the Tucker transplant, and my grandmother attended the nursing school at St. Phillips, the segregated Black hospital where many of Drs. Hume and Lower's "experiments" were conducted. I grew up in a community of people who were extremely skeptical of the American medical system and saw MCV as a place where Black people would enter and often never return. My grandmother spent time perfecting all sorts of tinctures and potions meant to cure our ailments, and any Black person will tell you that mercurochrome was thought to cure virtually everything. So suspicious of institutional medical care was my grandmother that she pulled her own teeth when they began to bother her.

The lack of trust that Black people have of the healthcare system is legitimized by real life horrors: the Tuskegee experiment, the Indiana radiation experiments, J. Marion Sims and his horrific gynecology research are all prominent examples of such horrors. My people seem to carry in their DNA deep memories of ancestral cruelty borne by white people with scalpels. What happened to Bruce Tucker is just one of many stories that get passed on to younger generations. Often the details are lost, but the message is always clear—we cannot trust the white medical system. The fear and mistrust continue today with good reason. Black Americans represent only about 5 percent of the nation's EMTs, Black women are three times more likely to die from a pregnancy related cause than white women, and there is evidence that fully half of white medical trainees

believe such myths as Black people have thicker skin or less sensitive nerve endings than white people. It is difficult to express just how restricting and powerless it feels to live in a country where finding basic healthcare can literally feel like walking through a minefield.

It is because of this lived experience that I must express some concern over the fact that those who have the power and privilege to write about and profit from the telling of our stories do not have to navigate the condition of living in a country where their bodies are considered less worthy of care. As a journalist who once worked for *The Richmond Times-Dispatch*, the very publication that celebrated the heart transplant, Mr. Jones comes from a place of privilege. He has taken it upon himself to tell the story that Bruce Tucker's own family doesn't want to share. That gives me pause.

Do I believe these stories need be told? Of course I do, but I also dream of a day when the people who live them get to use their own authentic voices to communicate their experiences, when the poor, the oppressed and the marginalized have the support and opportunity to benefit from the telling of their stories, when their voices arent translated through the lens of privilege. As a Black professor, I must admit to being exhausted by teaching my people's trauma second hand.

As my colleague, Professor Troy Martin, Department of Focused Inquiry, stated: "When studying ethnographic work about marginalized people, teachers and students are encouraged to examine critically the production of knowledge (Who gets to speak for whom? What are the limitations?). We must also be careful not to assume that we can understand a diverse people or a complex issue just because we've examined one piece of research. Ongoing discussion and conversation on how we're internalizing and interpreting these stories may mitigate against 'consuming the Other' or reducing lived experience into spectacle."

As we embark upon the journey of reading and analyzing *The Organ Thieves*, let us not forget the humanity of Bruce Tucker and his family or the cultural conditions that enabled what happened to them and that continue to trouble our nation's healthcare system. Let us also remember that for readers of this book, many of whom will be learning of this for the first time, having their ancestral trauma on display for dissection and study may prove deeply troubling.

Whether they wish to speak or not, listen to them.

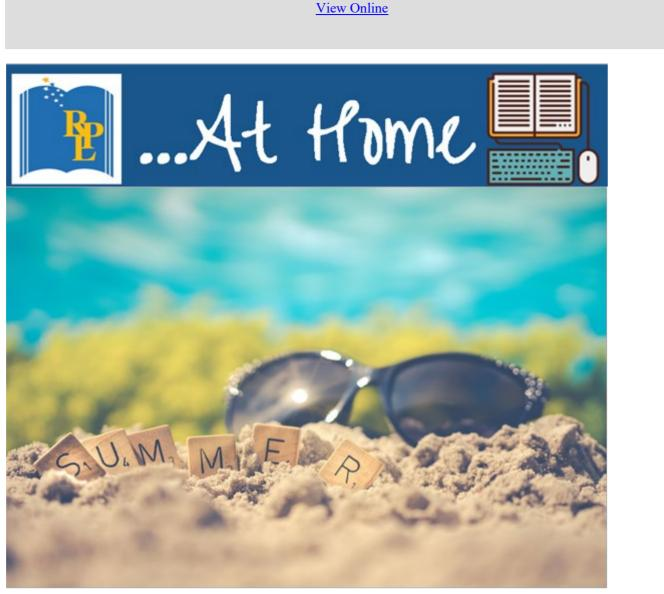
Discussion Questions

- 1. Was this the first time you learned about Bruce Tucker? If not, what did you know before reading the book?
- 2. How did you think organ donation and transplantation worked before you read *The Organ Thieves*? What do you know about how it works now?
- 3. What do you make of the Tucker Family's decision not to revisit this story publicly?
- 4. Have you had experiences where some aspect of your identity or presentation affected your medical care or lack of care?
- 5. Did you have knowledge of MCV's record and reputation among Black Richmonders? How did you come to that knowledge?
- 6. What does the history of MCV and the people who worked there reveal about how racial hierarchies were established and maintained in Richmond?
- 7. Do you have any personal (or friends/family) experience with organ donation or transplantation that you are willing to share about?
- 8. How does *who* is telling us history and *how* they are telling it effect our understanding of history?

Free copies of *The Organ Thieves* are available upon request. Contact Ben Himmelfarb, RPL 804-646-2559 or benjamin.himmelfarb@rva.gov

> Richmond Public Library rvalibrary.org

The Online Newsletter is back....If you did not see it in your email, Please check your SPAM folder.



July 18, 2022

Long(er) Summer Days

Summer is here, and that means long, hot days; our Summer Reading Program; and fun in the sun for all ages! But if the heat gets to be a bit too much for you, we have great news: you can now spend even longer (in the A/C) at all Richmond Public Library locations! Effective July 5th, every location has added evening hours, in order to better serve our communities.

One way you might use these new hours is to come check out our hottest titles to add to your reading log for our Summer Reading Program. Everyone who reads for 15 minutes a day, at least 30 days over the summer, will receive a special cinch bag as a prize; anyone

who reads for 50 days over the summer will be entered to win a \$100 Grand Prize! It's never been easier to participate, so get started today!

And since summer is the season for making memories, it's the perfect time for us to announce that we have been awarded a major grant to establish a Community Memory Fellow position from the Virginia History and Culture Museum. This person will help create a central repository for oral histories that capture lived experiences and moments in time from different neighborhoods and communities across Richmond.

So as summer heats up, come cool down with a good book at any one of our nine locations! We can't wait to see you, day or night!

New Hours at All Locations

If you've been waiting for us to resume our evening hours, that day has arrived! Effective July 5th, all locations are open until 8:00pm at least one night a week. Check out our new schedules below, and be sure to come by and say hello!



Have YOU signed up for our Summer Reading Program yet? It's easier than ever this year to take part and win prizes!

- Get your Reading Log: register at your neighborhood RPL or <u>register online</u>. Pick up your calendar log or download a copy from our website.
- Start reading! Read 15 minutes or more and color in that day on the calendar.
- 30 Days of Reading: After 30 boxes are colored in, bring your calendar into any RPL branch to collect a cinch bag.

• Win Prizes! Finish coloring 50 boxes and your reading adventure is complete! Bring your calendar into RPL and register for the Grand Prize - a \$100 Visa gift card!



It is with great excitement that we announce Richmond Public Library is one of 12 inaugural recipients to receive a grant from the <u>Virginia Museum</u> <u>History & Culture's Commonwealth History Fund</u>. Richmond Public Library has been generously awarded \$30,000.00.

The Commonwealth History Fund is made possible by funding from Dominion Energy and is administered in partnership with <u>Virginia's</u> <u>Department of Historic Resources</u>. It was established to provide grants annually to history organizations and projects across the state of Virginia. Key selection criteria include: the significance of the project or resource as well as its impact on its community and the Commonwealth; the emphasis of the project on historically underrepresented topics and communities; as well as the need for funding and the urgency of the project. <u>This year</u> <u>\$402,500 was awarded to 12 organizations, and the VMHC plans to give</u> <u>nearly</u> <u>\$2,000,000 over the first five years</u>.



We are incredibly honored to be one of the 12 compelling projects chosen by the Commonwealth History Fund for its inaugural year. Through this amazing opportunity, we will be able to give back to our communities by implementing a project that will help us to continue telling the story of Virginia and have a lasting impact on future generations. Richmond Public Library will establish a Community Memory Fellow position within the Library. The position will be posted in Fall of 2022 and is envisioned as a collector, interpreter, historian, and preservationist who will work closely with other cultural institutions across the City of Richmond. The Fellow's work will include collecting oral histories across neighborhoods, faith communities, school communities, sports, and grassroots civic organizations. The goal is to create one publicly accessible location where one can readily engage with a diverse, wide interpretation of public history. One will be able to learn and participate in Richmond history through traveling exhibits, outreach programs, and self-guided research.



Free COVID-19 At-Home Tests

Richmond Public Library is working with the <u>Richmond and Henrico Health Districts</u> to provide FREE at-home COVID-19 tests on a first-come first-served basis at five locations:

Main Library Broad Rock East End Ginter Park North Avenue

If you are experiencing symptoms, please send a healthy helper inside or call the library to request contactless pick-up. We encourage you to pick up a test for yourself and one for each member of your household.


For more information on COVID-19, community testing events, and other places where you can find at-home tests, please click <u>here</u>.


How to Access Materials

Your Library at Your Fingertips: Always Open Online!

With your library card, you can check out tens of thousands of digital <u>books</u>, <u>audiobooks</u>, <u>magazines</u>, <u>movies</u>, <u>and TV shows</u> and explore <u>the more than 30</u> <u>databases RPL subscribes to</u>. But what if you don't have a card? Don't worry, the e-card is here to save the day!

Click <u>this link</u> or the images to the right for more information. Answer a few questions and you'll instantly be given access to a treasure trove of materials, enough to keep you busy, entertained, and enlightened.





Moment of Calm

"Muffin of Sunsets" by Elaine Equi

The sky is melting. Me too. Who hasn't seen it this way?

Pink between the castlework of buildings.

Pensive syrup drizzled over clouds.

It is almost catastrophic how heavenly.

A million poets, at least, have stood in this very spot, groceries in hand, wondering:

"Can I witness the Rapture and still make it home in time for dinner?"



Like the Newsletter you just read? Want more updates from RPL?

Click on the button below to sign up for future editions of RPL at Home, as well as other news from the library!



Want to support your local library even further? Click below to make a donation.

Donations made to the Richmond Public Library Foundation are tax-deductible and help support a wide variety of public programs and initiatives.



Richmond Public Library 101 East Franklin Street Richmond, Virginia 23219 (804) 646-7223<u>https://rvalibrary.org/</u>

Manage Subscriptions or Unsubscribe | Subscribe via RSS or ATOM Feeds | View Online

If you are having trouble unsubscribing from this email, please contact: Richmond Public Library at (804) 646-7223, 101 East Franklin Street Richmond, Virginia 23219 cyberlibrarian@richmondgov.com